


Design – Börje Johanson



JOHANSON



Introduction

Solid, stable bar stools that have long been part of our range. Big sellers in the hotel and restaurant sector.

Models







Classic 01-82



Classic 11-46



Classic 11-65



Classic 11-75



Classic 11-82

Material

Seat - Upholstery materials

Johanson offers a very generous range of fabrics, leather and artificial leather from the most reputable suppliers in the world. Should any other material be desired despite the wide selection, it is also possible to suggest other materials. Johanson does not charge start-up costs for handling non-standard materials.

Multicolour - Finish RAL


Take part in Johanson's color range, 405 variants of different finishes are offered as standard on steel frames and metal details. Choose from all 195 RAL colors, alternatives are available both as solid finish (gloss 72) or Structure finish which has a matte, slightly textured elegant surface. In addition, 15 RAL colors with pearl finish and chrome are offered.

For all colours see www.johansondesign.com

195 Solid collection (gloss 72)195 Structure collection (matte, textured surface)15 Pearl finish collection and chrome.



Accessories



Extra

Floor fixing

Facts

Material

Fully upholstered barstool with moulded seat frame in polyether. Foam which meets the highest fire classification CMHR- Combustion Modified High Resilience, is available for all models on request. The base is made of finished/lacquerd metal.

Certificate

• Fire certificate (Danak)

BIM - objects can be downloaded at

johansondesign.com



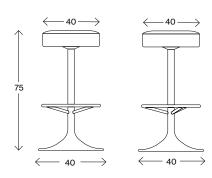
Recycling

All steel parts are recyclable. Before we finish the chrome/lacquer all grease/oil is removed by alkaline wash and then sent for destruction. The lacquering is produced by electrostatic epoxy powder coating that gives a minium of waste. The electrostatic chrome (chrome 3) is recyclable. The plastic parts that are used are recyclable by grinding. All upholstery and frames of synthetic material

are totally without C.F.C. emissions. All glue is water based.

Facts

Measurements cm

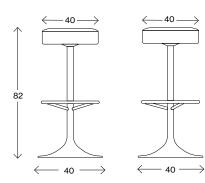


Classic 01-75

Weight (kg) Volym (m³) Swivel base 8,5 0,14

8,5 0,14

Measurements cm



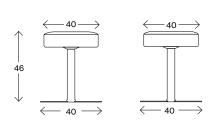
Classic 01-82

Weight (kg)	
Volym (m ³)	

Swivel base

Facts

Measurements cm

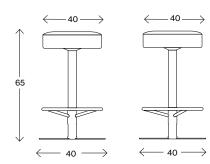


Classic 11-46

Weight (kg) Volym (m³) Swivel base

10,0 0,077

Measurements cm



Classic 11-65 Weight (kg)

Volym (m³) Swivel base

12,5 0,11

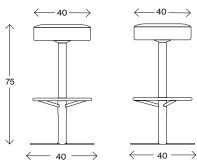
12,5

0,11

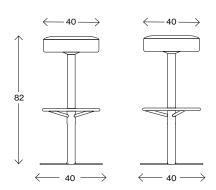
12,5

0,11

Measurements cm



Measurements cm

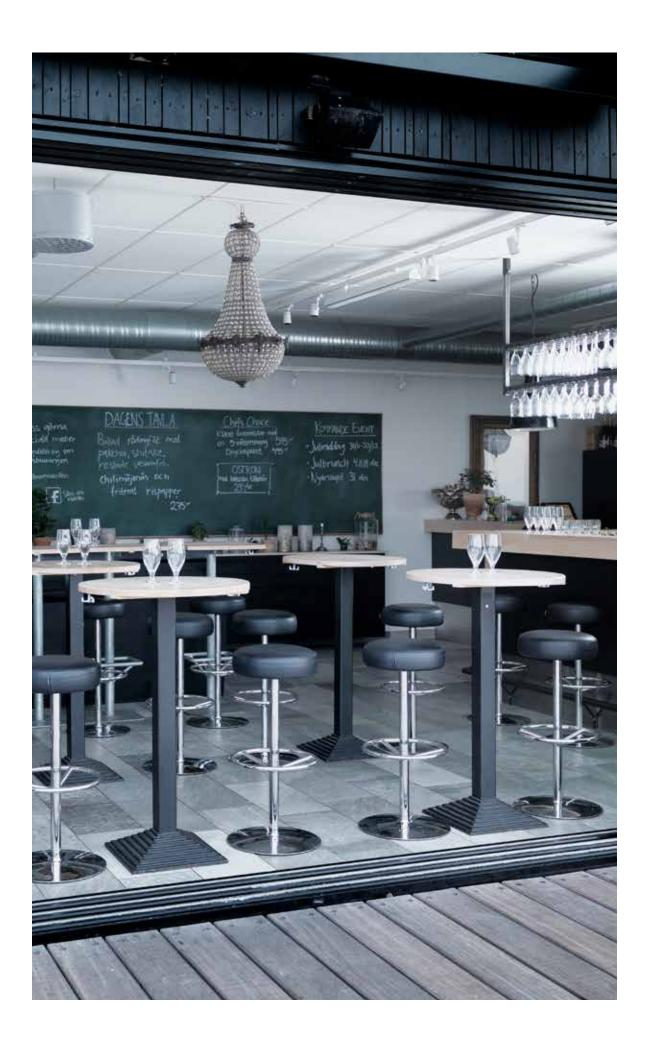


Classic 11-75 Weight (kg) Volym (m³) Swivel base

Classic 11-82

Weight (kg) Volym (m³)	

Swivel base





JOHANSON

Johanson Design AB | Anders Anderssons Väg 7 | 285 35 Markaryd | Sweden Tel +46–433 725 00 | www.johansondesign.com