# Family Mind

Design – Alexander Lervik



### **JOHANSON**



### Introduction

Mind's soft shape and stylish construction make it suitable for a wide variety of environments.

The supreme comfort and airy feel give the chair a harmonious look. Mind can be ordered with various bases.



### Designer

Alexander Lervik is one of Swedens most well known designers, collaborating with a number of national and international producers, including Moroso, Zero, Designhouse Stockholm and Johanson. Though his main focus is lighting, furniture and product design, he also creates concepts for hotel and restaurant interiors and collaborate with fashion brands.



# **Models**



<sup>\*</sup> Available with wheels as an option

# Models







Mind EC

### **Material**

#### Seat - Upholstery materials

Johanson offers a very generous range of fabrics, leather and artificial leather from the most reputable suppliers in the world. Should any other material be desired despite the wide selection, it is also possible to suggest other materials. Johanson does not charge start-up costs for handling non-standard materials.

#### Multicolour - Finish RAL

Take part in Johanson's color range, 405 variants of different finishes are offered as standard on steel frames and metal details. Choose from all 195 RAL colors, alternatives are available both as solid finish (gloss 72) or Structure finish which has a matte, slightly textured elegant surface. In addition, 15 RAL colors with pearl finish and chrome are offered.

For all colours see www.johansondesign.com

195 Solid collection (gloss 72)195 Structure collection (matte, textured surface)15 Pearl finish collection and chrome.



### **Accessories**



Connector

Mind 08-base



### Stacking trolley

Stackability for each chair can be found under facts.



#### Connector

Mind 09-base



#### Wheels

Wheels for 05-base in black, white and chrome.



#### **Extra**

Felt gliders
Stacking protection



#### **Material**

The seat is made of wood and polyether. Foam which meets the highest fire classification CMHR- Combustion Modified High Resilience, is available for all models on request. The base is made of finished/lacquerd metal.

#### Certificate

• Fire certificate (Danak)





BIM - objects can be downloaded at johansondesign.com



3D Max



Archicad



Revit



Autocad 2D



Autocad 3D



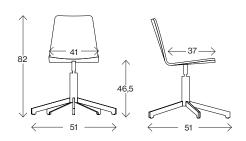
Sketchup



#### Recycling

All steel parts are recyclable.
Before we finish the chrome/lacquer all grease/oil is removed by alkaline wash and then sent for destruction. The lacquering is produced by electrostatic epoxy powder coating that gives a minium of waste. The electrostatic chrome (chrome 3) is recyclable. The plastic parts that are used are recyclable by grinding. All upholstery and frames of synthetic material are totally without C.F.C. emissions. All glue is water based.

Measurements cm

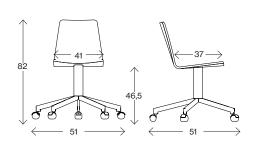


#### Mind 05-46

Weight (kg) 9,0 Volume (m³) 0,24

Swivel base

Measurements cm

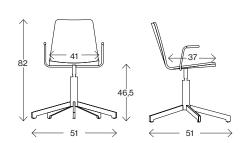


#### Mind 05-46 with wheels

Weight (kg) 9,0 Volume (m³) 0,24

Swivel base

Measurements cm

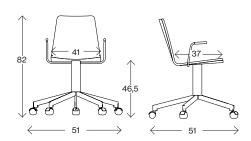


#### Mind 05-46 WA

Weight (kg) 9,0 Volym (m³) 0,24

Swivel base

Measurements cm

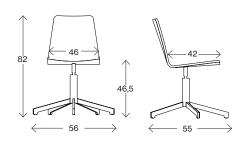


#### Mind 05-46 WA with wheels

Weight (kg) 9,0 Volume (m³) 0,24

Swivel base

Measurements cm

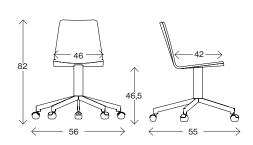


#### Mind-XL 05-46

Weight (kg) 10,0 Volume (m³) 0,25

Swivel base

Measurements cm

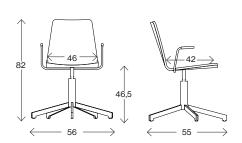


#### Mind-XL 05-46 with wheels

Weight (kg) 10,0 Volume (m³) 0,25

Swivel base

Measurements cm

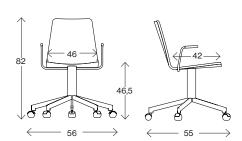


#### Mind-XL 05-46 WA

Weight (kg) 10,0 Volume (m³) 0,25

Swivel base

Measurements cm

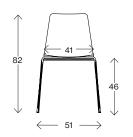


#### Mind-XL 05-46 WA with wheels

Weight (kg) 10,0 Volume (m³) 0,25

Swivel base

Measurements cm

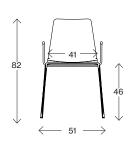




Mind 08-46

Weight (kg) Volume (m³) 5,0 0,24 10 15

Measurements cm

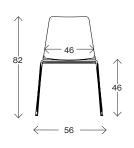




Mind 08-46 WA

Weight (kg) Volume (m³) 5,0 0,24 10 15

Measurements cm

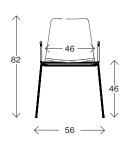




Mind-XL 08-46

Weight (kg) Volume (m³) 6,0 0,24 10 15

Measurements cm

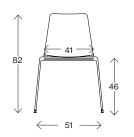




Mind-XL 08-46 WA

Weight (kg) Volume (m³) 6,0 0,24 10 15

Measurements cm

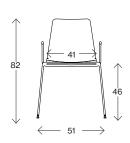




Mind 09-46

Weight (kg) Volume (m³) 5,0 0,24 10 15

Measurements cm

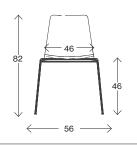




Mind 09-46 WA

Weight (kg) Volume (m³) 5,0 0,24 10 15

Measurements cm

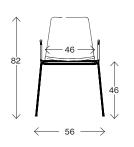




Mind-XL 09-46

Weight (kg) Volym (m³) 6,0 0,24 10 15

Measurements cm





Mind-XL 09-46 WA

Weight (kg) Volume (m³) 6,0 0,24



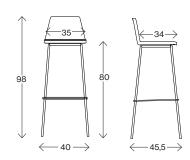
#### Measurements cm

# 

#### Mind BS 65

Weight (kg) 6,0 Volume (m³) 0,17

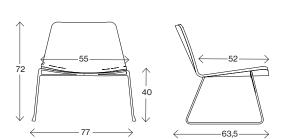
#### Measurements cm



#### Mind BS 80

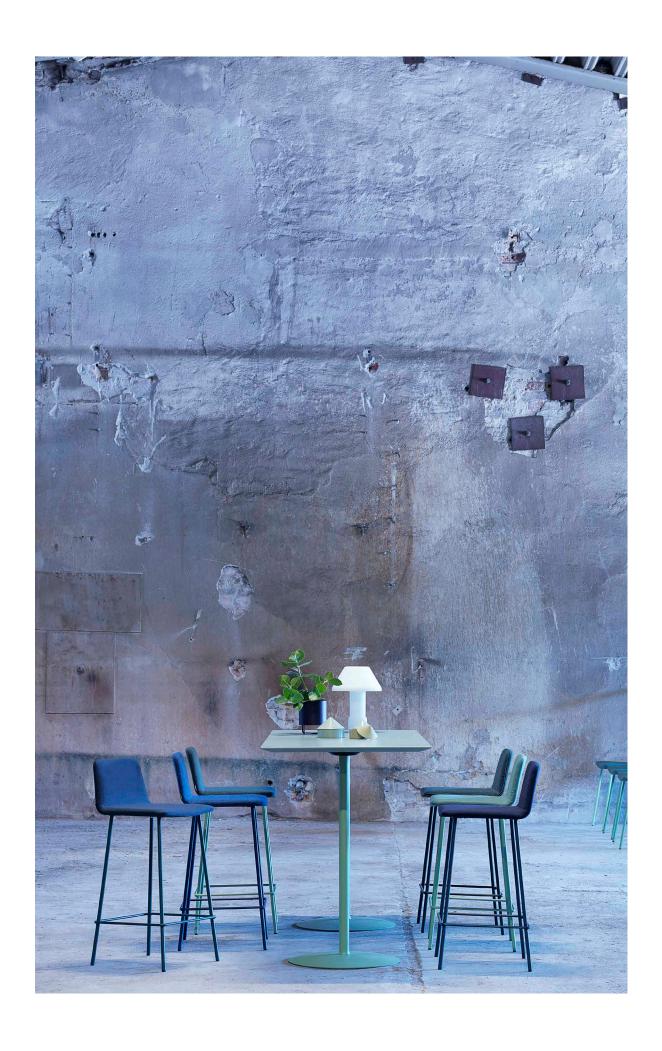
Weight (kg) 7,0 Volume (m³) 0,17


#### Measurements cm



#### Mind EC

Weight (kg) 10,0 Volume (m³) 0,51







### **JOHANSON**